Probing the QCD Vacuum with Static Sources in Maximal Abelian Projection

Gunnar S. BALI^{c*)}, Christoph SCHLICHTER^a, and Klaus SCHILLING^{a,b**)}

^aFachbereich Physik, Bergische Universität, D-42097 Wuppertal, Germany ^bHLRZ c/o Forschungszentrum Jülich, D-52425 Jülich and DESY, Germany

^cInstitut für Physik, Humboldt Universität, Invalidenstr. 110, D-10115 Berlin, Germany

Abstract

Various field strength correlators are investigated in the maximal Abelian projection of pure SU(2) lattice gauge theory. High precision measurements of the colour fields, monopole currents, their curls and divergences allow for detailed checks of the dual superconductor scenario. On this basis, we perform a Ginzburg-Landau type analysis of the flux tube profile from which we derive the size of the penetration length, $\lambda = 0.16(2)$ fm, and coherence length of the monopole condensate wave function, $\xi = 0.27(3)$ fm. The ratio of these numbers is $\kappa = \lambda/\xi = 0.59(13)$ which is below the value $1/\sqrt{2}$ where type II superconductivity sets in.

^{*)} E-mail address: bali@pha1.physik.hu-berlin.de

^{**)} Talk presented at YKIS97, E-Mail address: schillin@theorie.physik.uni-wuppertal.de

§1. Introduction

The mechanism of colour confinement is deeply connected with the structure of the QCD vacuum. In the scenario of 'T HOOFT and MANDELSTAM, confinement is viewed as the strong interaction analogue of the well known Meißner effect, in a dual superconductor $^{1), 2)}$.

As we heard in the introductory lectures by Prof. DiGiacomo during this workshop, the underlying idea is that the QCD vacuum is filled by a chromo-magnetic monopole condensate. Thus, if we insert static colour charges in form of a heavy quark-antiquark pair, $Q\overline{Q}$, the monopole condensate will expel the chromo-electric field from the vacuum. This would then provide the mechanism for chromo-electric flux tube formation and the ensuing linearly rising potential.

On the level of the potential this picture has been verified with progressively refined techniques of lattice gauge theory, ever since the seminal paper of CREUTZ³⁾, both in pure gauge theory⁴⁾ and full QCD⁵⁾.

We would expect that a detailed determination of the flux tube profile between static quarks offers additional insight into the understanding of quark confinement. According to the above scenario, we should observe a normal conducting vortex string that distorts the surrounding superconducting vacuum inside a penetration region of size characterised by the inverse "dual photon" mass, λ . It is this very transition region between the normal conducting vortex and the undistorted vacuum which is supposed to reveal the interesting physics.

In particular one would hope to gain, from a study of such surface phenomena at the boundary of a dual superconductor, another insight on the second physical scale of spontaneous symmetry breaking, namely the coherence length ξ which is related to the Abelian Higgs mass behind the monopole condensate. This prospect would be highly welcome, as it appears not at all straightforward to attain the Higgs mass directly from correlators between monopole creation/annihilation operators in the purely gluonic sector^{*}). Needless to say, though, that the viability of the response-to-source-insertion approach needs to be demonstrated.

It is to be noted that a numerical investigation of the 'T HOOFT-MANDELSTAM scenario requires recourse to an Abelian gauge, such as the maximal Abelian gauge projection (MAGP) proposed in Ref.⁷⁾, in order to make contact to Abelian monopoles. In an impressive series of studies the Kanazawa group has established that MAGP indeed accounts for most of the string tension⁸⁾. Moreover, it was shown recently that uncertainties on this result, due to gauge ambiguities in the actual projection procedure on the lattice, can be

^{*)} See the lectures of A. DiGiacomo in this volume.

largely excluded; in fact it was shown that the Abelian part of the string tension accounts for 92 % of the confinement part in the static lattice potential⁹⁾.

Another important observation is that expectation values of field distributions suffer much less from stochastic fluctuations after MAGP¹⁰. As we can demonstrate in Fig. 1, this feature enables us to study string formation over separations as large as 2 fm in SU(2) gauge theory. This is to be compared to standard SU(2) analyses, where so far energy density distributions of the flux tube disappeared in the noise at string elongations beyond 0.7 fm⁶.




Fig. 1. Energy distribution within a flux tube of length 2 fm between a $Q\overline{Q}$ pair in MAGP.

First attempts to determine the transverse flux tube profiles in MAGP were launched some years ago in a number of pioneering papers by HAYMAKER¹¹⁾ et al. as well as by the Bari¹²⁾ and Kanazawa¹³⁾ groups. However, these authors had to work with relatively small lattices and $Q\overline{Q}$ separations where the flux tube has not yet fully developed, or non-optimised noise-reduction techniques; as a result previous estimates for the penetration length λ and the Ginzburg-Landau coherence length ξ^{14} suffered from uncontrolled systematic errors and were by far not conclusive.

In the work reported here which is based on the thesis of one of us (Ch.S.), we will try to go much beyond these early attempts, by performing a simulation on a 32^4 lattice at $\beta = 2.5115$ (with the SU(2) Wilson action). The salient features of our analysis are: (a) we are well positioned in the scaling regime; (b) we operate at fairly fine lattice spacing, a = 0.086 fm as to resolve the penetration region (estimated from the string tension $\sqrt{\kappa} = 440$ MeV); (c) we are working on a lattice large enough to attain 1 fm separations between the sources.

We thus expect to meet a fair chance for establishing an observational window towards the boundary phenomena in quest, being safely located between the Scylla and Charybdis regimes of lattice artefacts and poor signal-to-noise ratios.

$\S2$. Measuring the Flux Tube

Our present work is based on 116 independent SU(2) gauge configurations that are gauge fixed and projected onto maximal Abelian gauge according to the procedures described in Ref.⁹⁾.

After MAGP, the static $Q\overline{Q}$ sources are implemented by considering smeared $R \times T$ Wilson loops, W(R, T), placed between time slices 0 and T on the lattice. The field distributions around these static objects are determined by measuring correlations with suitable operators, say probes $O(\mathbf{x}, T/2)$. Thus, by varying \mathbf{x} we can survey the environment of two static sources separated by a physical distance Ra from each other. Depending on the choice of the local probe O we can measure the distributions of \mathbf{E} , \mathbf{B} , magnetic current \mathbf{k} and their curls, divergences etc.

The physics information is retrieved from correlators of type,

$$\langle O(\mathbf{x},T)\rangle = \frac{\langle O(\mathbf{x},T/2)W(R,T)\rangle}{\langle W(R,T)\rangle} - \langle O\rangle, \qquad (2.1)$$

in the limit of large T. Note that we use smeared Wilson loops in order to achieve good signals (plateaus) at *small* values of $T^{6, 16}$.

2.1. Prerequisites: Checking Dual London Equations

At the outset we might wonder whether we are sensitive enough to spot the origin of the chromo-electric fields to the locations of the $Q\overline{Q}$ pair. In fact we find div **E** to vanish nicely outside these sources, as illustrated in Fig. 2.

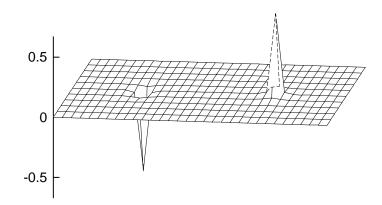


Fig. 2. Checking the localisations of div **E** on source and sink, at R = 15.

An important ingredient of the dual theory is given by the magnetic monopole current, \mathbf{k} , which we assume to be defined on our lattice by the standard DEGRAND-TOUSSAINT

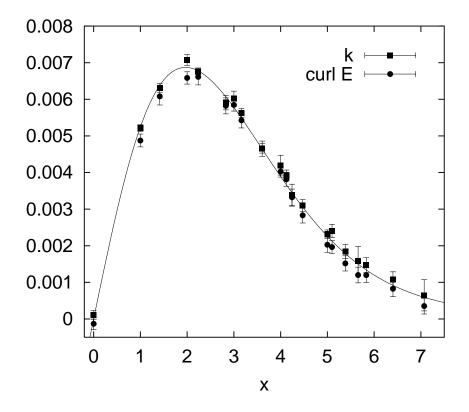


Fig. 3. Checking the dual Ampère Law, Eq. $(2 \cdot 2)$.

prescription¹⁷⁾. The expectation is, of course, that this current is a solenoidal (i.e. azimuthal) supercurrent, stabilising the normal conducting vortex core, and fulfilling the dual Ampère Law^{*)},

$$\mathbf{k} = \operatorname{curl} \mathbf{E} \tag{2.2}$$

Indeed we find **E** to be longitudinal and both, curl **E** and **k**, to be purely azimuthal in the centre-plane between the sources. Moreover the equality, Eq. (2.2) is strikingly well obeyed by our data, as visualised in Fig. 3, which exemplifies the situation for R = 8. This finding provides both support for the superconductivity scenario and an *a posteriori* justification of the underlying construction of the Abelian monopole current!

In the dual situation, the Cooper pairs from standard superconductivity are replaced by a condensate of magnetic monopoles, and their linear extension is now transcribed into a correlation length, ξ . The latter can be retrieved either from the monopole correlator^{**}) or the coherence length characteristic to the condensate wave function as described by the effective dual Ginzburg-Landau (GL) theory¹⁴. For small ξ/λ ratios, we find ourselves in

^{*)} Our **k** is 2π times the expression of Ref. ¹⁷).

^{**)} See DiGiacomo's lecture.

the deep dual London limit, where \mathbf{k} is directly connected to the chromo-electric vector field, being related to the electric vector potential \mathbf{A} through,

$$\mathbf{E} = \operatorname{curl} \mathbf{A}.\tag{2.3}$$

We consider a colour electric string between charges Q and \overline{Q} placed on the z-axis, at z = 0and R. Let x denote the radial distance of points from the z-axis. Combining the London equation in presence of this string,

$$\operatorname{curl} \mathbf{k} = -\frac{1}{\lambda^2} \left(\mathbf{E} - \frac{\Phi}{2\pi} \delta(x) \mathbf{e}_{\mathbf{z}} \right), \qquad (2.4)$$

with the dual Ampère law, Eq. (2·2), one finds the relation for the **E**-component, longitudinal to the vortex direction connecting the locations of Q and \overline{Q} :

$$E_z(x) - \lambda^2 \Delta_2 E_z(x) = \frac{\Phi}{2\pi} \delta^2(x), \qquad (2.5)$$

the solution of which is the profile function,

$$E_z(x) = \frac{\Phi}{2\pi\lambda^2} K_0(x/\lambda).$$
(2.6)

Here K_0 is the textbook Bessel function, and Φ denotes the electric flux associated to the centre vortex.

Table I. Fitting E_z to Eq. (2.6) at R = 8, T = 6 and various fit ranges. $\mu = (\lambda^2 k)^{-1/2}$ is the dual photon mass, in units of the string tension k.

Fit range	Φ	λ	μ	χ^2/dof
17.07	1.6(2)	3.6(5)	1.54(21)	1700
27.07	1.2(1)	2.4(1)	2.31(10)	150
37.07	1.2(1)	2.0(1)	2.77(14)	6
3.17.07	1.3(1)	2.0(1)	2.77(14)	9
3.67.07	1.4(1)	1.9(1)	2.92(15)	4
47.07	1.5(1)	1.88(6)	2.95(09)	1.8
4.27.07	1.4(1)	1.82(7)	3.05(12)	1.2
4.57.07	1.5(1)	1.82(8)	3.05(13)	1.1
57.07	1.5(1)	1.66(7)	3.34(17)	0.7

For the $Q\overline{Q}$ separation $Ra = 8a \approx 0.7$ fm, which is well within the flux tube domain, we display the centre-plane distribution of E_z in Fig. 4. Our data reveals that these field distributions are well described by the prediction of the dual London theory, Eq. (2.6), iff x

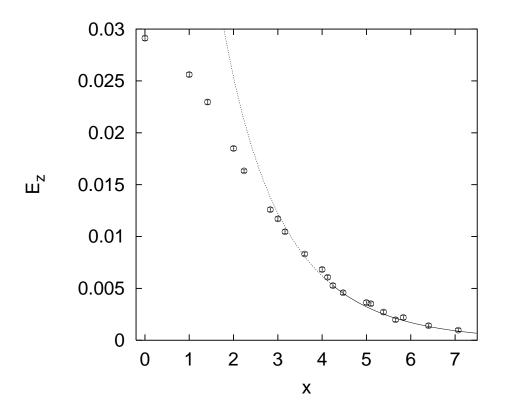


Fig. 4. Fit of the E_z -data to the London prediction, Eq. (2.6).

is chosen sufficiently deep *in vacuo*, see Table I. We emphasise that with appropriate lower bounds in the x-fit range we gain stable values of Φ and λ . We are therefore in the position to quote rather precise fit values from our dual London limit analysis,

$$\Phi = 1.44(8), \quad \lambda = 1.82(7). \tag{2.7}$$

Note, however, that the value of the chromo-electric flux is far off its (naively) anticipated size which is $\Phi = 1$ for our quarks, carrying *one* unit of charge! This discrepancy is due to the fact that the parametrisation overestimates the electrical field strength at small x.

2.2. Ginzburg-Landau Analysis

The failure of Eq. (2.6) to account for the entire set of E_z -data hints at the existence of another mass scale, in addition to the dual photon mass, λ^{-1} . The extraction of this second scale will now be tackled in the framework of the effective dual GL-approach. In our specific axial geometry, the modulus of the wave function, f, depends on x alone,

$$\psi = \psi_{\infty} f(x) e^{i\theta(x)}.$$
 (2.8)

Deep inside the vacuum, at $x = \infty$, f is normalised to *one*. Apart from that, it is controlled by the non-linear GL-equations¹⁵,

$$f(x) = f(x)^3 + \xi^2 \left[\left(\frac{1}{x} - \frac{2\pi A_\theta(x)}{\Phi} \right)^2 - \frac{1}{x} \frac{d}{dx} \left(x \frac{d}{dx} \right) \right] f(x), \qquad (2.9)$$

$$k_{\theta}(x) = \frac{f(x)^2}{\lambda^2} \left[\frac{\Phi}{2\pi x} - A_{\theta}(x) \right].$$
(2.10)

Note that previous QCD analyses of these equations were based on modelling the condensate wave function with the ansatz,

$$f(x) = \tanh(x/\alpha)$$
 with $\alpha = \xi/\nu$. (2.11)

In the literature one finds ν treated as 'fudge factor' with *ad hoc* value chosen to be *one*. Mind that this arbitrariness in ν affects the reliability of the value of ξ . An examination reveals that the nonlinear character of the GL-equations implies the constraint, from the b.c. at x = 0:

$$\nu = \sqrt{\frac{3}{8}} \left[1 - \frac{3\pi}{4\Phi} E_z(0) \alpha^2 \right]^{-1/2}.$$
 (2.12)

In order to acquire a reliable number for ν , one would evidently need information about $E_z(0)$, safe from lattice artefacts — a difficult enterprise.

We will therefore opt for an alternative strategy by utilising the Monte Carlo data (on **E** and **k**) to extract f directly from the GL-equations. To this end we choose *parametrisations* on E_z and k_{θ} that respect the constraints from the *boundary conditions* on f. In this way we gain access to the physical quantities of interest: ξ , λ , and Φ , making full use of the structure of the effective dual GL-equations in the continuum.

While for large x, f should asymptotically reach the value *one*, Eq. (2.9) requires f to vanish linearly with x at the centre of the vortex.

Let us remark that at this stage already, ξ is likely to be smaller than ≈ 4 : the reason being that the pure London ansatz proved to be successful in the regime $x \ge 4.2$. Thus our data appear to provide no room for another length scale beyond this point.

To proceed from our data we must first determine \mathbf{A} . This is achieved by simple integration over the chromo-electric flux:

$$A_{\theta}(x) = \frac{1}{x} \int_0^x dx' x' E_z(x') = \frac{1}{2\pi x} \int d^2 f E_z, \qquad (2.13)$$

where A_{θ} complies with the limiting behaviours,

$$A_{\theta}(x) = \frac{\Phi}{2\pi x} \qquad (x \to \infty) \quad \text{and} \quad A_{\theta}(x) = \frac{E_z(0)}{2} x \quad (x \to 0). \tag{2.14}$$

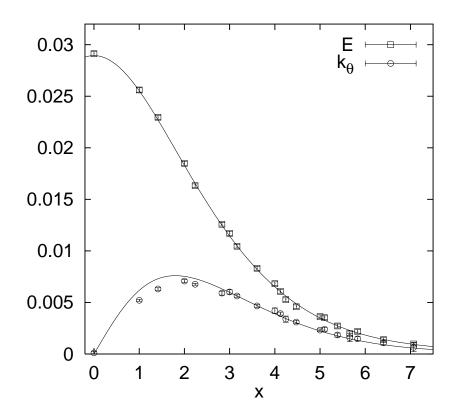


Fig. 5. Fitting E_z with the ansatz, Eq. (2.21), and comparing with data on E_z and k_{θ} .

Remember that our analysis basically starts out from the second GL-equation, Eq. (2.10) and determines the condensate wave function f from fits to our data for E_z (and induced k_{θ}), by use of parametrisations satisfying the boundary conditions on f. Eq. (2.10) can be solved for f/λ ,

$$\frac{f(x)}{\lambda} = k_{\theta}^{1/2}(x) \left[\frac{\Phi}{2\pi x} - A_{\theta}(x)\right]^{-1/2}, \qquad (2.15)$$

and cast by use of Eqs. $(2\cdot3)$ and $(2\cdot4)$ into the form

$$f^{2}(x) \int_{x}^{\infty} dx' x' E_{z}(x') = -\lambda^{2} x \frac{dE_{z}}{dx}.$$
 (2.16)

We will now exploit this relation for the determination of f(x). Before we can reach this goal we must find a parametrisation for $E_z(x)$ that meets the requirements induced through the boundary conditions on f, as set by the GL-equations. Far away from the vortex, where $f \to 1$, one recovers,

$$E_z(x) = -\lambda^2 \frac{1}{x} \frac{d}{dx} x \frac{dE_z}{dx}.$$
(2.17)

From the previous deep London limit solution, $K_0(x/\lambda)$, one concludes the asymptotic behaviour ~ exp $(-x/\lambda)$ for $x \to \infty$. A good parametrisation for E_z , which is non singular throughout the entire x-interval reads therefore,

$$E_z(x) = \frac{\Phi}{4\pi C_a \lambda^2} \cosh^{-1}(x/\lambda), \qquad (2.18)$$

where the Catalan constant C_a assures the flux to be normalised to Φ :

$$C_a = \sum_{j=0}^{\infty} \frac{(-1)^j}{(2j+1)^2} = 0.91596559\dots$$
 (2.19)

In the vicinity of x = 0 we expect $f(x) = x/\alpha$. This induces, by Eq. (2.16), the differential equation

$$E_z(x) = \alpha^2 \lambda^2 \frac{1}{x} \frac{d}{dx} \frac{1}{x} \frac{dE_z}{dx}, \quad \text{with solution} \quad E_z(x) = \frac{\Phi}{\pi \delta^2} \exp\left(-\frac{x^2}{\delta^2}\right), \quad (2.20)$$

where $\delta = \sqrt{2\alpha\lambda}$. These considerations suggest the following global four-parameter ansatz for our further fitting:

$$E_z(x) = \frac{\Phi}{2\pi} \left[\frac{b}{2C_a \lambda^2} \frac{1}{\cosh\left(x/\lambda\right)} + \frac{2(1-b)}{\delta^2} \exp\left(-\frac{x^2}{\delta^2}\right) \right], \qquad (2.21)$$

$$k_{\theta}(x) = \frac{\Phi}{2\pi} \left[\frac{b}{2C_a \lambda^3} \frac{\tanh(x/\lambda)}{\cosh(x/\lambda)} + \frac{4(1-b)x}{\delta^4} \exp\left(-\frac{x^2}{\delta^2}\right) \right].$$
(2.22)

Fitting just the data for E_z alone results in $\chi^2/N_{DF} = 21.4/16$, with the parameter values

$$\Phi = 1.08(2), \quad \lambda = 1.84(8), \quad \delta = 3.28(23), \quad b = 0.71(6). \tag{2.23}$$

Note that the value of Φ is now very close to the expectation, yet λ being fully consistent with the London limit result, Eq. (2.7). The quality of this fit on E_z is exhibited in Fig. 5. However, this very figure also shows that the k_{θ} -data in the region $x \leq 2.2$ are not overly well reproduced with the parameters quoted in Eq. (2.23), despite our convincing confirmation of the dual Ampére Law on the lattice. This, however, is not really unexpected since lattice artefacts are likely to enter the game in this region.

To expose the uncertainties from lattice artefacts, we allow next for different values of δ (say δ_E , δ_k) in the E_z and k_θ parametrisations, Eq. (2.21) and obtain a slightly different set of parameter values,

$$\Phi = 1.10(2), \quad \lambda = 1.99(5), \quad \delta_E = 3.03(9), \quad \delta_k = 3.24(9), \quad b = 0.67(3).$$
 (2.24)

from a combined fit to the E_z and k_{θ} distributions. The curve in Fig. 3 corresponds to the above parameter values. Although the fit has a reasonable value of $\chi^2/N_{DF} = 21.4/16$ it is

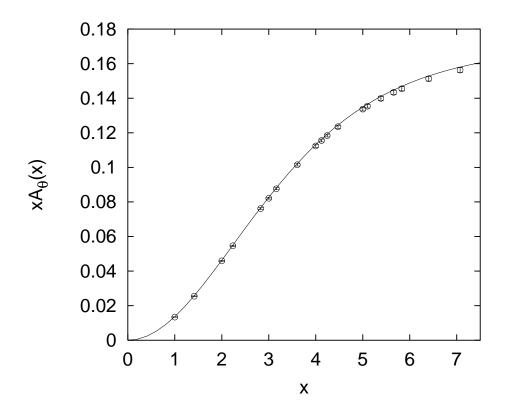


Fig. 6. xA_{θ} from numerical integration and from the parametrisation, Eqs. (2.21), (2.23).

physically not really sensible since it goes along with an unstable, non-monotonic behaviour of f(x), as $\delta_E \neq \delta_k$. Nevertheless, it provides us with an estimate of discretisation errors.

Before solving Eq. (2.15) for f, we numerically integrate E_z , in order to obtain xA_{θ} . A comparison between numerically integrated data points and integrated parametrisation, Eq. (2.21), is displayed in Fig. 6. The result on f is shown in Fig. 7. The *rhs* of Eq. (2.15) has been multiplied by λ as obtained from a two parameter fit of the data to a $\tanh(x/\alpha)$ ansatz. The parameter values are,

$$\alpha = 3.33(5), \quad \lambda = 1.62(2), \quad (\chi^2/N_{DF} = 10.0/17).$$
 (2.25)

Fig. 7 visualises the two characteristic scales governing the transverse flux tube profile, one being carried by E_z , the other being borne by the wave function f. Note that the statistical errors on f explode in the region x > 4, which was indistinguishable from the London limit.

We decide to interpret the differences between the λ values above as a systematic uncertainty which we include into the error of our estimate,

$$\lambda = 1.84_{-24}^{+20}.\tag{2.26}$$

Let us finally compute ξ from the first GL-equation, Eq. (2.9), by inserting the tanh (x/α)

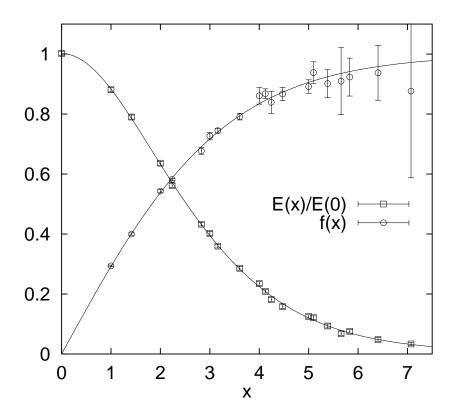


Fig. 7. The boundary region as seen by E_z and f. E_z as in Fig. 5 and f from Eq. (2.15).

ansatz for f(x), with α from the fit, Eq. (2.25), and solving Eq. (2.9) locally for $\xi_{\text{eff}}(x)$. It is of course not at all guaranteed that the numerical outcome of this procedure is x-independent, as it should be: any deviation in $\xi_{\text{eff}}(x)$ from a constant reflects systematic uncertainties. In fact we do observe a 30 % variation of ξ as we travel through the transition region, as depicted in Fig. 8. The two error bands correspond to statistical and systematic errors, respectively. This very figure also indicates the window of observation, 2.2 < x < 4.2, where we expect to be sensitive to the structure of the wave function. Data obtained at smaller x is unreliable due to lattice artefacts while for large x, the uncertainty on f and therefore ξ certainly exceeds the error band suggested by the tanh-parametrisation. Within this window, we find the effective ξ to be

$$\xi = 3.10_{-35}^{+43}.\tag{2.27}$$

This estimate would indicate a GL-parameter $\kappa = \lambda/\xi = 0.59^{+13}_{-14}$ which is somewhat below the breakpoint $\kappa = 1/\sqrt{2}$ between type II and type I superconductor as indicated in Fig. 8. Our estimate on $\sqrt{2}\lambda$ from Eq. (2.26) is included as the "?" transition region.

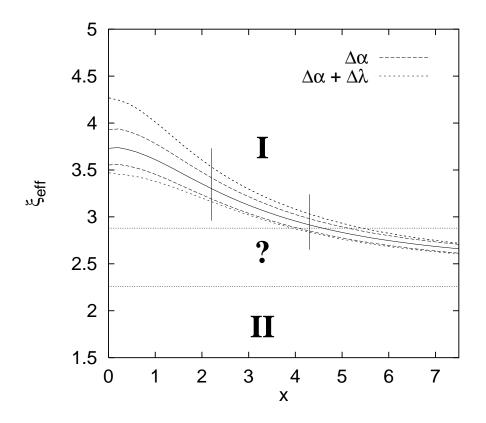


Fig. 8. Effective ξ as a function of x with error bands relating to uncertainties in α and λ .

§3. Discussion

We have verified the validity of the dual Ampère Law in maximal Abelian gauge projection of SU(2) gauge theory. In the London limit analysis of the penetration region around an Abrikosov vortex built up by a static $Q\overline{Q}$ pair, we have found a value of the dual photon mass, $\mu a^{-1} = (\lambda a)^{-1} \approx 3\sqrt{\kappa}$ (Table I), which is well within the ball-park of the known SU(2) glueball masses. In a Ginzburg-Landau analysis, the value of the chromo-electric flux Φ is in qualitative agreement with the expected value *one* while the λ -value is in accord with the penetration length from the London limit analysis.

We find a small window, 2.2 < x < 4.2, within the transition region between vortex and superconducting vacuum from which we can view the GL-wave function and determine the coherence length of the chromo-magnetic condensate. While the wave function varies by about a factor *two* within this window, the effective value of ξ is constant within 10 %, yielding the value quoted in Eq. (2.27). This appears to be distinctly above the limit $\sqrt{2\lambda}$, indicating that we are faced with a type I superconductor scenario, contrary to previous expectations.

This can only be taken as a tentative conclusion. In order to settle the issue one might

study flux profiles with more than *one* unit of chromo-electric flux involved. It goes without saying that a final answer would require a scaling study as well.

Acknowledgements

K. S. thanks Prof. T. Suzuki and his team for their splendid organisation and the inspiring atmosphere of the YKIS97 seminar at the Yukawa Institute at Kyoto University. We acknowledge support by the DFG (grants Schi 257/1-4, Schi 257/3-2, Ba 1564/3-1 and Ba 1564/3-2) and the Wuppertal DFG-Graduiertenkolleg "Feldtheoretische und numerische Methoden in der Statistischen und Elementarteilchenphysik". The computations were mostly carried out on the Wuppertal CM-5 system, whose disk array was funded by DFG.

References

- G. 't Hooft, in *High Energy Physics*, ed. A. Zichichi (Editorice Compositori Bologna, 1976).
- 2) S. Mandelstam, Phys. Rep. **23C** (1976), 245.
- 3) M. Creutz, Phys. Rev. **D21** (1974), 2445.
- 4) G.S. Bali and K. Schilling, Phys. Rev. D47 (1993), 661; D46 (1992), 2636; G.S. Bali,
 K. Schilling, and A. Wachter, Phys. Rev. D56 (1997), 2566.
- SESAM-Collaboration: U. Glässner, S. Güsken, H. Hoeber, Th. Lippert, G. Ritzenhöfer, K. Schilling, G. Siegert, A. Spitz, and A. Wachter, Phys. Lett. B383 (1996), 98.
- 6) G.S. Bali, K. Schilling, and Ch. Schlichter, Phys. Rev. **D51** (1995), 5165.
- 7) A.S. Kronfeld, G. Schierholz, and U.-J. Wiese, Nucl. Phys. **B293** (1987), 461.
- S. Ejiri, S. Kitahara, T. Suzuki, and K.Yasuta, Phys. Lett. **B400** (1997), 163;
 T. Suzuki, Nucl. Phys. **B53** (1997), 531; H. Shiba and T. Suzuki Phys. Lett. **B351** (1995), 519.
- G.S. Bali, V. Bornyakov, M. Müller-Preussker, and K. Schilling, Phys. Rev. D54 (1996), 2863.
- Ch. Schlichter, Quark Confinement im Szenario der dualen Supraleitung, PhD Thesis Wuppertal University, October 1997.
- V. Singh, R.W. Haymaker, and D.A. Browne, Phys. Rev. D47 (1993), 1715;
 Nucl. Phys. B[Proc.Suppl.]30 (1993), 568; Phys. Lett. B306 (1993), 115.
- 12) P. Cea and L. Cosmai, Phys. Rev. **D52** (1995), 5152.
- 13) Y. Matsubara, S. Ejiri, and T. Suzuki, Nucl. Phys. B[Proc.Suppl.]34 (1994), 176.
- 14) V.L. Ginzburg and L.D. Landau, Zh. Eksperim. i Teor. Fiz. 20 (1950), 1064.

- 15) see e.g. M. Tinkham, Introduction to Superconductivity, McGraw-Hill, 1975.
- 16) G.S. Bali, Ch. Schlichter and K. Schilling, to be published.
- 17) T.A. DeGrand and D. Toussaint, Phys. Rev. D22 (1980), 2478.